

We've turned HVAC on its side.

Don't get us wrong, we love our traditional HVAC cube style units, but we know they're not always "one-size-fits-all." Introducing the Goodman brand SD (Side Discharge) HVAC system - redefining efficiency and convenience. The Goodman brand SD offers a compact space-saving solution for homes that may have limited installation options. Whether homeowners need to free up space in the backyard, on a rooftop, or patio, the Goodman brand SD was designed to optimize space, comfort, and performance.



As quiet as **56 dBA**

EFFICIENCY:

■ **AC:** Up to 17.2 SEER2

■ **HP:** Up to 17.5 SEER2 / Up to 8.5 HSPF2

OPERATION:

■ COOLING (AC/HP): 0°F DB - 115°F DB

■ **HEATING (HP):** -10°F DB - 70°F DB

DIMENSIONS:

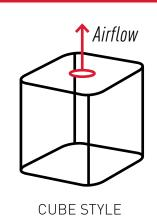
1.5-3 TON: W: 36.6" x D: 13.8" x H: 27.4"

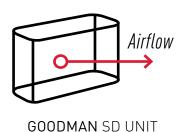
3.5-5 TON: W: 37" x D: 12.6" x H: 39"



What's the difference?

APPEARANCE & WEIGHT






UP TO LIGHTER UP TO THAN A CUBE STYLE UNIT

¹COMPARING A 3-TON CUBE TO A 3-TON SD STYLE.

FOOTPRINT



SAVINGS

UP TO **IN ENERGY SAVINGS** with inverter technology. (INVERTER) ^ COMPARED TO NON-INVERTER SYSTEMS

SOUND



(VACUUM CLEANER: 75 dBA)



The Goodman SD is as quiet as

56 dBA

(REFRIGERATOR: 50 dBA)

+45 dBA IN QUIET MODE

ADDITIONAL INFORMATION - Before purchasing this appliance, read important information about its estimated annual energy consumption, yearly operating cost, or energy efficiency rating that is available from your retailer.



A DAIKIN BRAND

Air Conditioning & Heating



